

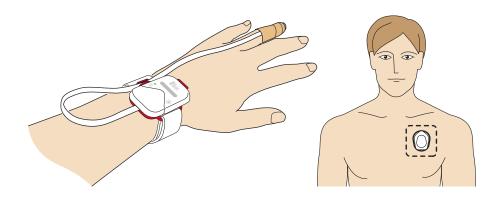
# Masimo SafetyNet™

Radius PPG™ & Radius T°™

## Daily Care & Activities

Warning: Do not self-diagnose or self-medicate on the basis of the measurements. Always consult your doctor.

Before beginning the Daily Care & Activities, complete sensor and app setup by following the Setup Instructions included in your kit.



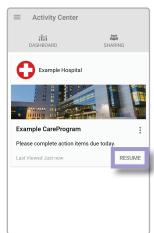
## Daily Tasks on Phone

Example shown - Your screens may differ

**Answer Questions** 

#### Begin CareProgram™





Select "Start" to begin your CareProgram or "Resume" to continue if you started it on a previous day.

### ♠ Care Card Example CareProgram 0% complete

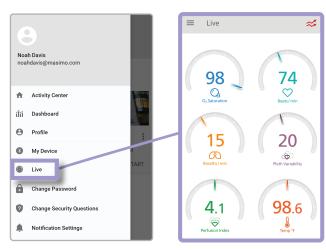


Select each item listed under "Daily Items" to answer question(s) from your healthcare provider.

# ← Daily Items Example CareProgram Item 1 What is your body temperature? 05/04/2020

Answer the question that pops up. Repeat until you've completed all "Daily Items" for each day.

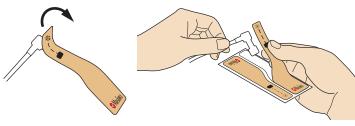
#### **Check Connection**



From Activity Center, tap ≡ icon to open the menu. Tap "Live" to view your live data from your sensor. If your sensor is applied correctly and connected, you will see your live data with numbers.

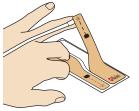
## Caring for Your Sensors

#### Change Finger Sensor Tape



Remove the old tape leaving sensor in place

Peel new tape from backing and attach to sensor



Attach sensor to finger

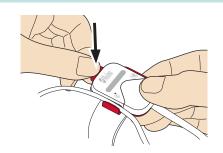


Peel the remaining tape off backing



#### Changing Your Finger Sensor

- 1. First remove the sensor from your wrist and finger
- 2. Remove the chip from your old sensor by pressing down on the red tab
- 3. Follow the "How to Apply Your Sensor" section on the **Setup Instructions** included in your kit





Save the Chip! You will use it again shortly.

#### Re-position Chest Sensor

If needed, gently wipe the exposed adhesive with an alcohol swab and allow to dry before reapplying.



Sensor can be worn in the shower but should not be submerged.



#### Other Sensor Tips

- Remove the finger sensor when you shower but you can leave it on when you wash your hands.
- Replace finger sensor tape once a day. You can change it more often if the tape gets dirty, wet, or no longer sticks.
- Change the sensor if battery light is orange or red.
- For additional resources, including videos and instructions, visit **mymasimo.com**

