

Masimo SafetyNet Alert[™]

Oxygen Monitoring & Alert System

Quick Start Guide



© 2021 Masimo. All rights reserved. 302386/11129E-1021

SYSTEM COMPONENTS



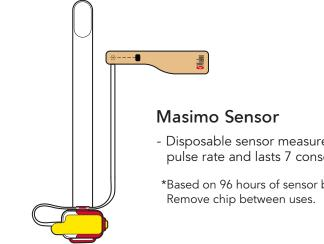
Masimo Chip

- Reusable chip snaps into the sensor and communicates with the Home Medical Hub.



Masimo SafetyNet Alert App

- Displays oxygen, pulse rate and other data.
- Cloud sends alerts to Home Medical Hub and mobile device.
- Compatible with most mobile devices. (Mobile device not included.)

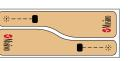


- Disposable sensor measures oxygen level and pulse rate and lasts 7 consecutive nights.*
- *Based on 96 hours of sensor battery life.

\bigcirc		
)))	È (
	© Medius:	_)

Home Medical Hub

- Collects data from Masimo Sensor.
- Sends data to smartphone app.

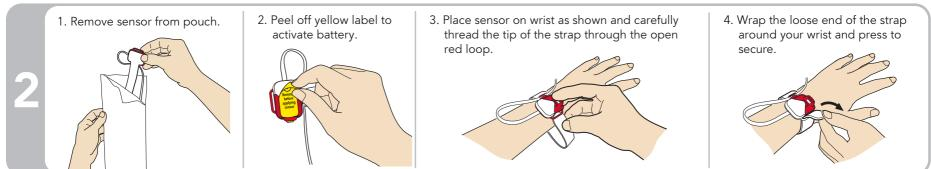


Replacement Tapes

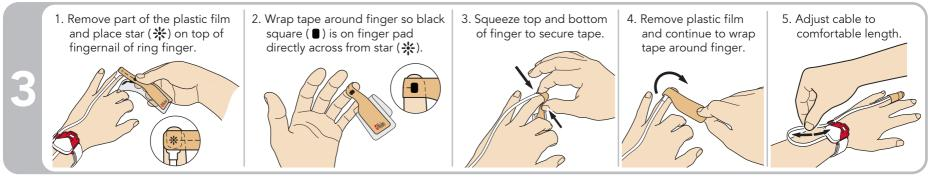
- Additional tapes for replacement as needed.

SET UP APP 1. Download app. 2. Connect Home Medical Hub to power. 3. Look for power 4. Follow step-by-step instructions indicator light. on app to set up system. ~!// **S** Masimo € Masimo 1

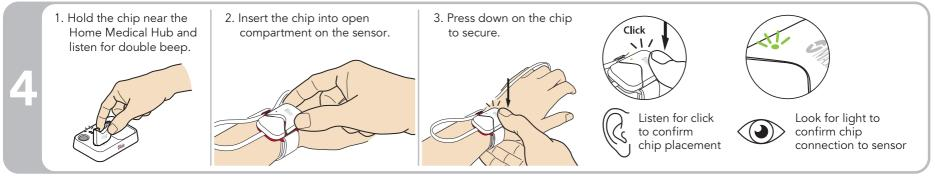
SET UP SENSOR



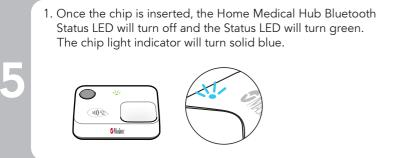
APPLY SENSOR



PAIR AND INSERT CHIP



CONFIRM SUCCESSFUL PAIRING



Visit http://www.mymasimo.co.uk/safetynet-alert to see full list of supported devices, purchase additional sensors and view other resources, including videos and instructions.

CHANGING THE REPLACEMENT TAPE

