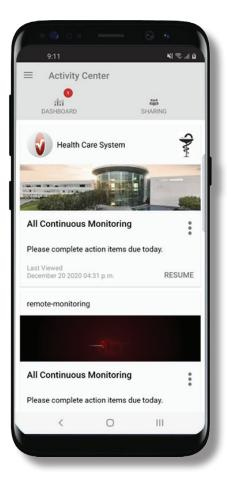
Quick Reference Guide

Masimo SafetyNet[™] App

WARNING: Do not self-diagnose or self-medicate on the basis of the measurements. Always consult your doctor.



> Download and install the Masimo SafetyNet App from:

Google Play



The App Store



> Launch the app and follow the step-by-step instructions to create an account, engage in a shared CareProgram[™], and begin collecting and sharing data.

For further assistance or questions visit: www.masimo.com/masimo-safetynet

@2021 Masimo Corporation. All rights reserved. All other trademarks and registered trademarks are property of their respective owners.



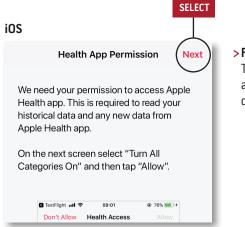
Log In, Sign Up, Location, Notifications

> Sign Up

- Sign up for an account using and email address or phone number.
- If you received a CareProgram from a health provider, you must sign in with the email or phone number used to send your invitation.
- > Ensure Location and Notifications are allowed for proper app function.

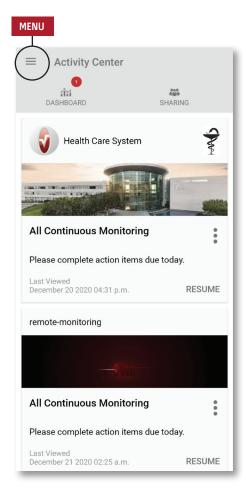


Health Permissions (iOS Only)



> Follow the on-screen instructions: To allow Masimo SafetyNet to access and gather health data from the device.

Activity Center



- > Menu
 - View the App Menu.
- > Dashboard
 - View the Dashboard screen, which shows the user's health data.
 - View health data shared by other users.
- > Sharing
 - Displays the healthcare providers, caregivers, and family members with whom the user is currently sharing data.
 - Share data with another healthcare provider, caregiver, or family member.
- > CareProgram
 - Allows user to view or delete a CareProgram.

Menu

The Menu can also be viewed by swiping across the screen from left to right.

> Activity Center

Activity Center screen.

> Dashboard

Dashboard screen.

> Profile

- User profile information.
- Modify the profile information.

> My Device

Add a device for monitoring.

> Live

- View data from the connected device.
- > Change Password/Change Security Questions
 - Change the password and/or security questions.

> Notification Settings

• Change the app notification and reminder settings.

> Measurement Settings

Change the units of measurement.

> Settings

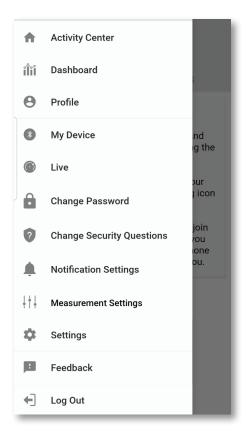
- Display user ID.
- Enable or disable Touch ID or Face ID to log into app.
- App information.

> Feedback

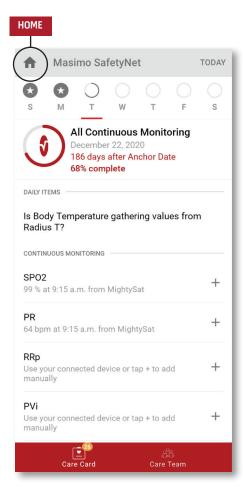
 Send an email to Masimo SafetyNet support.

> Log Out

Log out of the App.



CareProgram



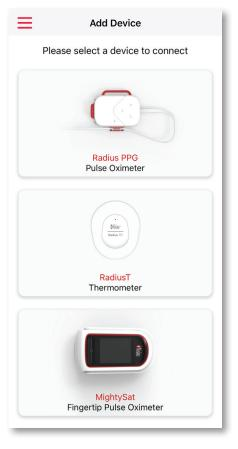
> Care Card

- View Care Card data.
- > Home
 - Return to the Activity Center.
- > Learn
 - Located at the bottom of the CareProgram, view additional information provided by a caregiver.
- > Care Team
 - View list of shared healthcare providers, caregivers, and family members.

Add Device



- Select a sensor or device to pair and follow the on-screen instructions.
- Refer to the sensor or device user's manual for additional information.





> If a sensor becomes disconnected, a notification displays. Follow the troubleshooting steps.

Dashboard

> Invite

• Invite others to share information through the app.

> Share

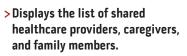
 Displays healthcare providers, caregivers, and family members with whom the user is currently sharing data.

> Edit

- Rearrange data on the Dashboard.
- > View data for the last 30 days or a weekly summary.
- > Select a parameter card to view trends, date ranges, and additional data.

MENU		SHARE	EDIT
		\rightarrow	
\equiv Dashboard			X
CR HA	DH	(\pm)	
Me Hui	Dan	Invite	
Trend for last 30 days		Weekly Summar	y
🖗 Heart Rate			
Average	••		- 1
35 - 255 bpm			:F
Yesterday at 3:30 p.m.			
Steps			
Daily Average	1.1		- 1
1,100 steps			- 1
12/09 3:04 a.m.			
😟 Blood Pressure			
Last Value		- N	~ 11
120/60 mmHg	•		<u>></u>
12/20 8:07 a.m.			

Share

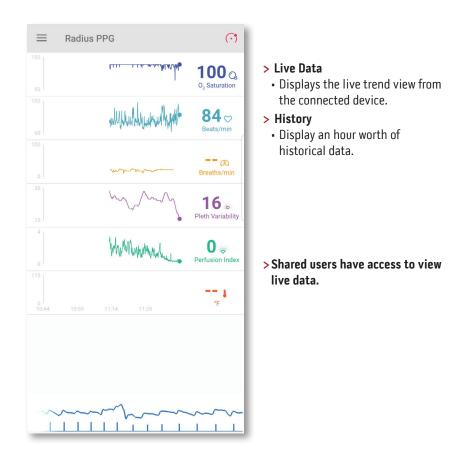


>Add

- Add contact to share with.
- > Swipe a shared individual to remove or edit privileges.



Live View



Masimo Corporation 52 Discovery Irvine, CA 92618 USA www.masimo.com

